

User Manual

Voice Chat and ChatGPT Integration



1.0 Introduction

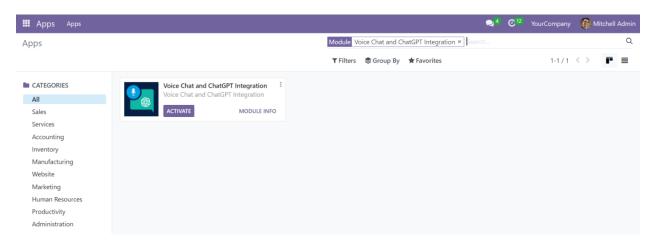
The Voice Chat and ChatGPT Integration plugin is designed for existing Odoo users who engage in conversation with OdooBot using the Odoo Discuss app and need automated responses instantly. This plugin is also for users who prefer to chat using their voice for communication.

1.1 Features

- 1. Understands natural language and respond accordingly.
- 2. Available 24/7.
- 3. Provides insights.
- 4. Eliminates a layer of typing effort.
- 5. Multiple simultaneous conversations.
- 6. Convenient for mobile phones.
- 7. Better than human operators.
- 8. Accessibility

1.2 Working

1. Install the Voice Chat and ChatGPT Integration module



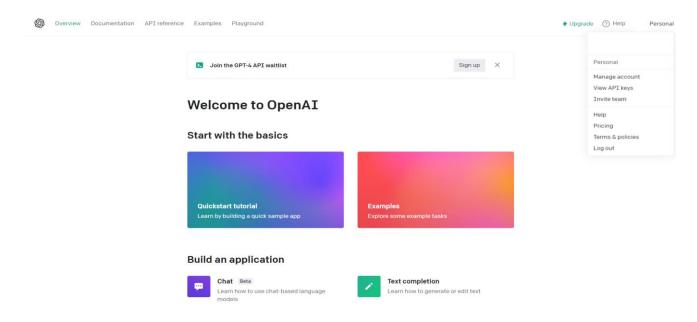
2. API configuration : Provide API Key



Voice chat and ChatGPT



- 3. If API Key isn't available, generate API key through following steps
 - Create an OpenAl Account https://platform.openai.com/
 - Click on Personal Button
 - Go to API Key Section https://platform.openai.com/account/api-keys

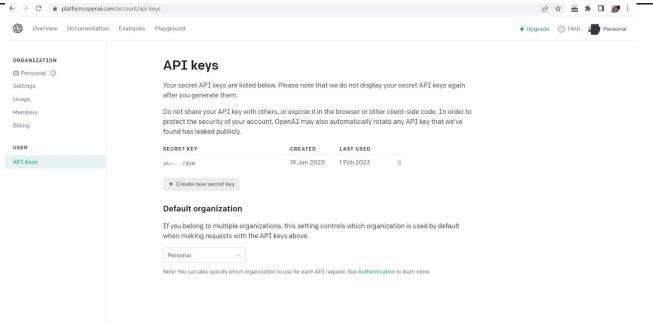


• Click on Generate Key

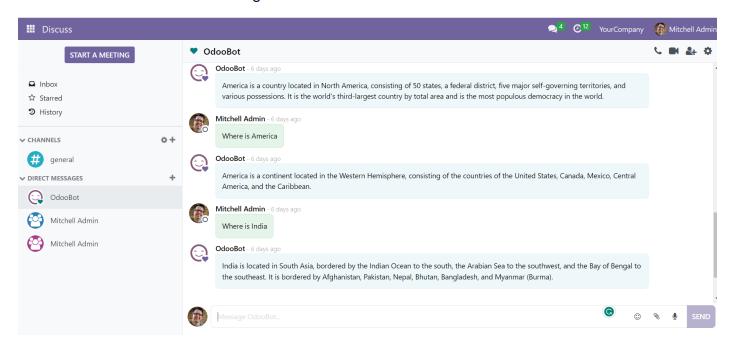
Document No: 1 Ver.1 Page 3 of 5



Voice chat and ChatGPT



4. Use Voice Chat in OdooBot to get answers from ChatGPT



5. To reset the chat, say "Reset" or click on the ' X ' in the message box.

Document No: 1 Ver.1 Page 4 of 5



